Increase Circulation!



The Effingham Community







Community Philosophy



Our Values: Community & Service



EFFINGHAM PUBLIC LIBRARY														
Progress Report FY18														
	FY17	May	June	July	August	September	October	November	December	January	February	March	April	FY18 Total
CIRCULATION														
Total Adult (all types of materials)	94,870	8,044	8,091	8,975	8,428	7,323	8,420	7,672	6,696	8,368	8,020	7,926	8,615	96,578
Total Children (all types of materials)	79,361	8,301	9,507	7,459	7,022	5,968	6,975	6,584	4,988	6,239	5,837	6,268	6,325	81,473
Total Young Adult (all types of materials)	8,413	895	1,060	769	731	470	733	817	698	923	868	834	860	9,658
In-House	12,422	1,803	1,829	2,773	983	1,163	390	1,386	1,016	632	824	748	1,428	14,975
TOTAL CIRCULATION	237,635	22,495	24,088	23,584	21,042	18,590	20,826	20,777	17,640	21,328	20,271	20,755	22,058	253,454
CIRCULATION BY ITEM TYPE														
Books	118,822	11,631	12,773	11,649	10,854	9,606	11,077	10,138	7,756	10,344	9,928	10,014	10,638	126,408
DVDs	45,696	4,179	4,417	4,242	3,822					3,943	3,763	3,868	3,836	46,528
Blue-Ray	2,786	230	258	218	298	202	208	203	182	225	178	215	219	2,636
Electronic Games	2,297	217	256	261	251		166		202	189	191	180	187	2,554
CDs	2,494	265	177	238	259		185	208	147	150	170	194	186	2,368
Audiobooks	5,927	502	552	446	490		403		462	581	376	462	466	5,501
Periodicals	1,375	102	113	149	108	87	140	108	97	98	119	95	152	1,368
E-materials	14,027	1,170	1,250	1,334	1,343	1,125	1,328	1,195	1,330	1,544	1,335	1,384	1,333	15,671
Interlibrary Loan Sent	28,193	2,282	2,351	2,274	2,535	2,541	2,980	3,123	2,912	3,622	3,387	3,595	3,497	35,099
Interlibrary Loan Received	34,726	2,779	2,976	3,054	3,174	3,098	3,213	2,944	2,492	3,068	3,080	3,075	3,322	36,275



Level One

Level Two Level Three

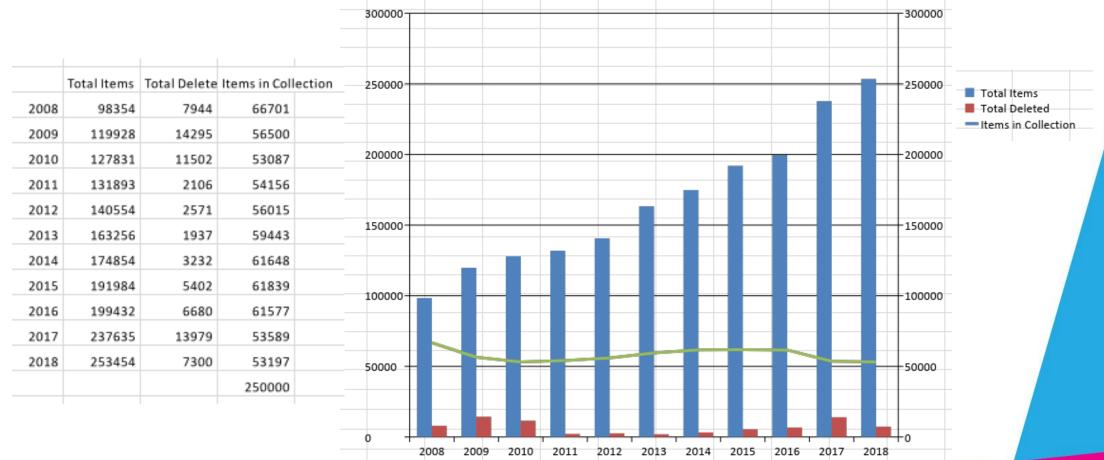
- Deselect
- Learn about your community
- Accept and review donations

- Customer Service
- Standing Orders

- Check Out • **Numbers**
- Lean!
- Collaborate




Level One: Deselection











Level One: Learn about Your Community

Population	
Population estimates, July 1, 2017, (V2017)	34,132
Population estimates base, April 1, 2010, (V2017)	34,242
Population, percent change - April 1, 2010 (estimates base) to July 1, 2017, (V2017)	-0.3%
Population, Census, April 1, 2010	34,242
Age and Sex	
Persons under 5 years, percent	▲ 6.7%
Persons under 18 years, percent	▲ 23.7%
Persons 65 years and over, percent	▲ 17.1%
6 Female persons, percent	▲ 50.2%

What have you been reading?



Level One: Donations







Level Two: Customer Service







Level Two: Consider Standing Orders



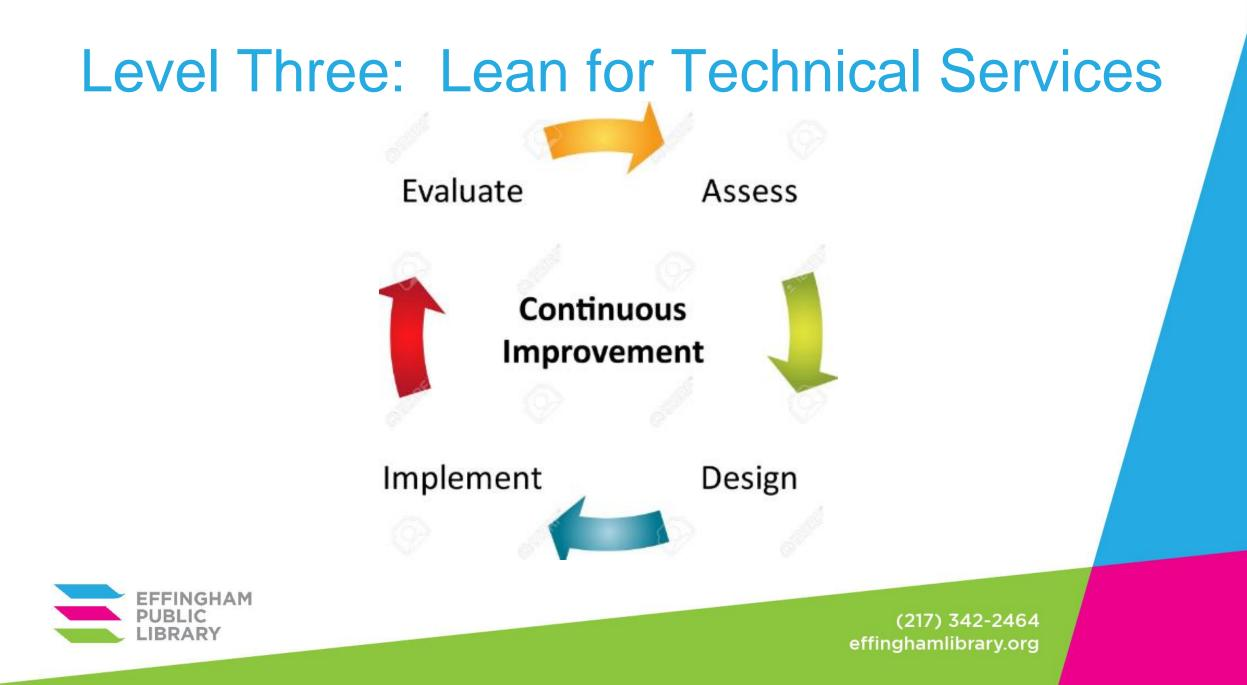


Level Three: Check out Limits

HOW MANY ITEMS MAY I CHECK OUT?








Level Three: Share Further

















To access slides from presentation: effinghamlibrary.org/increasecirculation

To connect further: Johnna Schultz Johnna@effinghamlibrary.org 217-342-2464 x. 5

